GENERATION 3. DRIVEN BY YOUR NEEDS.

Technical data and air pressure recommendations

| Tire size | Operating code | | | | | EU tire label | | | Rim | | Tire dimensions | | | | | | | Load capacity (kg) per axle at tire | | | | | |
|---------------|-----------------------|---------------------|----|-----|------------------------------|-------------------------|---------------|------------|-----------------------------|---------------------|------------------------------|-------------------|---------------------|-------------------|----------------------|-----------------|---|-------------------------------------|----------------------|-----------------------------------|------------------|------------------|------------------|
| | | | | | Speed Index and | | | | | | Min. dis- tance be- | Max. st | andard 1 service | e Actual value | | Stat. radius | Rolling cir- cum- fer- ence | | | pressure ⁶ (bar) (psi) | | | |
| | Pattern | LI/SI ¹⁾ | PR | | reference speed (km/h) | TT/ TL ²⁾ | 1 P 3) | 4) | ((-0)) ⁵⁾ | Rim- width | tween rim centers | Width | Outer- | Width + 1 % | Outer- Ø ± 1 % | ± 1.5% | ± 2% | LI ¹⁾ | Tire fit- ment | 7.5 (109) | 8.0 (116) | 8.5 (123) | 9.0 (131) |
| 295/80 R 22.5 | Conti Coach HA3 | 154/149 M | 16 | M+S | M 130 | TL | В | Α | • 70 | 8.25 9.00 | 326 335 | 302 310 | 1062 | 290 298 | 1044 | 487 | 3185 | 154 149 | S D | 6785 11760 | 7140 12380 | 7500 13000 | |
| | Conti Coach HA3 AC | 154/149 M | 16 | | M 130 | TL | - | - | - | | | | | | | | | | | | | | |
| | Conti Coach HA3 ED | 154/149 M | 16 | | M 130 | TL | С | В | 4) 70 | | | | | | | | | | | | | | |
| 315/80 R 22.5 | Conti Coach HA3 | 156/150 L | 20 | M+S | L 120 | TL | В | Α | •) 71 | 9.00 9.75 | 351 360 | 318 326 | 1096 | 312 320 | 1076 | 500 | 3280 | 156 150 | S D | 6910 12120 | 7280 12765 | 7640 13400 | 8000 |

6AD56.en 2015.03

Continental Reifen Deutschland GmbH Büttnerstraße 25





on a journey:

The Conti Coach.

Conti Coach

- > Excellent braking performance
- > Outstanding fuel efficiency
- > Comfortable ride

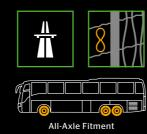





Conti Coach

The efficienct tire for long-distance journeys.

GENERATION 3. DRIVEN BY YOUR NEEDS.






Conti Coach HA3

For long-distance coach journeys, reliability and efficiency are essential. The Conti Coach HA3 delivers maximum safety and reduced rolling resistance – even under demanding conditions. A tire so safe, its wet performance has been labeled with the best EU grade "A", delivering safety to society.

Product highlights


Excellent braking performance



Example: 3D siping technology

- Wet braking over tread lifetime with full-depth
 3D siping technology
- > Wet optimized compound for better performance in the wet
- > 3D interlocking sipes maintain pattern stiffness for maximum braking effect
- > M+S capability for all weather conditions


Outstanding fuel efficiency



Example: Fuel Saving Edge

- Improved tread void ratio and Fuel Saving Edge without compromising wet performance
- Optimized "belt to tread" width ratio, providing less deflection on the tread area

Smooth running on long distances



Further technical features

- Optimized pressure distribution in the contact patch for uniform wear
- > Improved tread void ratio for more wear volume
- Dedicated long-distance coach tire contour for improved even wear

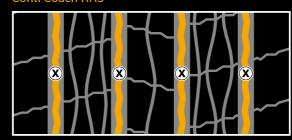
Benefit: more mileage leads to long-term cost reduction

- > Durable casing for premium retreadability
- Retreading recommendation according to ContiLifeCycle standards on the sidewall for precise buffing contour Benefit: optimal retreadability enabling operational efficiency
- Staggered siping technology with reduced noise intensity and optimized noise frequency

Benefit: quieter running and increased ride comfort

Regrooving recommendations

Conti Coach HA3



| Size | Depth (mm) | Width (mm) | | | | |
|---------------|---------------|---------------|--|--|--|--|
| 295/80 R 22.5 | 3.5 | 6-7 | | | | |
| 315/80 R 22.5 | 3.0 | 6-7 | | | | |



"To make sure that our customers reach their destination safely and on schedule, the safety and quality of our bus fleet are of the utmost importance to us. This also includes premium tires.

The new Conti Coach tires fulfill our demanding requirements: outstanding driving comfort, perfect handling and quiet running – all characteristics really appreciated by our customers."

Ingo Keh

General manager of Sieckendiek GmbH & Co. KG, a coach company and MAN authorized repair shop, headquartered in Versmold-Peckeloh, Germany