Technical data and air pressure recommendations

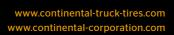
| Tire size | Operating code | | | | | | EU tire label | | | Rim | | Tire dimensions | | | | | | | | | acity | _ | |
|---------------|-----------------------------|--------------------------|----|-----|------------------------------|-------------------------|---------------|------------------|-----------------------------|--------------------------|------------------------------|-------------------|---------------------|-------------------|----------------------|--------|---|--------------------------|----------------------|--|------------------------------|------------------------------|------------------|
| | | | | | Speed Index and | | | | | | Min. dis- tance be- | | andard n service | Actual value | | Stat. | Rolling cir- cum- fer- ence | | | per axle at tire pressure ⁶⁾ (bar) (psi) | | | |
| | Pattern | LI/SI ¹⁾ | PR | M+S | reference speed (km/h) | TT/ TL ²⁾ | 1 P 3) | (1) (4) | ((-0)) ⁵⁾ | Rim- width | tween rim centers | Width | Outer- | Width + 1 % | Outer- Ø ± 1 % | ± 1.5% | ± 2% | LI ¹⁾ | Tire fit- ment | 8.0 (116) | 8.5 (123) | 9.0 (131) | 9.5 (137) |
| 205/65 R 17.5 | HTR 2 | 129/127 J (130/130 F) | 14 | | J 100 (F 80) | TL | D | С | 4) 73 | 6.00 6.75 | 231 239 | 213 221 | 721 | 205 213 | 711 | 332 | 2155 | 130 129 130 127 | S S D | 3455 3365 6915 6370 | 3630 3530 7260 6685 | 3800 3700 7600 7000 | |
| 245/70 R 17.5 | HTL 2 | 143/141 L (146/146 F) | 18 | | L 120 (F 80) | TL | С | С | • 70 | 6.75 7.50 | 270 279 | 250 258 | 803 | 240 248 | 789 | 360 | 2390 | 146 143 | S S | 5225 4955 | 5485 5205 | 5745 5450 | 6000 |
| | Conti Scandinavia HT3 | 143/141 L (146/146 F) | | M+S | L 120 (F 80) | TL | D | С | 4) 72 | | | | | | | | | 146 141 | D D | 10455 9370 | 10975 9835 | 11490 10300 | |
| 215/75 R 17.5 | HTL 2 | 135/133 L | 18 | | L 120 | TL | С | С | •) 70 | 6.00 6.75 | 239 246 | 220 228 | 779 | 212 220 | 767 | 359 | 2340 | 135 133 | S D | 4150 7845 | 4360 8240 | | |
| | HTR 2 | 135/133 K | 16 | | K 110 | TL | D | С | 4) 73 | 6.75 | 246 | 228 | | 220 | | | | 133 | | | | | |
| | Conti Scandinavia HT3 | 135/133 K | 16 | M+S | K 110 | TL | D | С | •) 72 | | | | | | | | | | | | | | |
| 235/75 R 17.5 | HTL 2 | 143/141 L | 18 | | L 120 | TL | С | С | •) 70 | 6.75 262 7.50 271 | 242 | | 233 241 | 797 | 373 | 2430 | 143 | S | 4955 | 5205 9835 | 5450 | | |
| | HTR 2 | 143/141 K | 16 | | K 110 | TL | С | С | √) 73 | 7.50 | 50 2/1 | 250 | 30 | 241 | | | | 141 | D | 9370 | 9635 | 10300 | |
| | Conti Scandinavia HT3 | 143/141 K | 16 | M+S | K 110 | TL | D | С | 4) 72 | | | | | | | | | | | | | | |

Data acc. to DIN 7805/4, WdK-Guidelines 134/2, 142/2, 143/14, 143/25

5) External rolling noise (db) 6) For tire pressures of 8.0 bar (116 psi) or greater, use valve slit cover plate

6A2DK.en 2015.03

Continental Reifen Deutschland GmbH Büttnerstraße 25 30165 Hannover







A heavy load, a long haul. An easy job for our tires.

Low platform tires.

HTL 2 / HTR 2

- > Low platform tires for maximum load volume
- > Extra load carrying capability
- > Low rolling resistance for lower fuel consumption



NEW Conti Scandinavia HT3

> Safe volume transportation in harsh winter conditions



For the highest standards on the road.





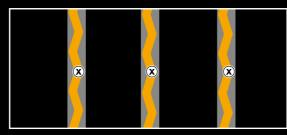
And for keeping costs down.

HTL 2 / HTR 2

When heavy, bulky goods need to be transported, the HTR 2 and HTL 2 low platform tires are really in their element. The HTR 2 is optimal for heavy loads such as excavators, ships or bridge sections. The HTL 2 was developed especially for high-volume transport on motorways, e.g. the delivery of car components using low loaders. The low height of both tires makes loading the trailer very easy and guarantees maximum load volume. The low rolling resistance ensures lower fuel consumption. Through the Goods casing and a specialized tread, the HTL 2 and HTR 2 ensure you're getting the lowest overall driving costs, even when carrying heavy loads.

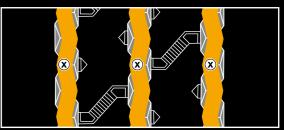
Regrooving recommendations

HTL 2



| Size | Depth (mm) | Width (mm) | | | | |
|---------------|---------------|---------------|--|--|--|--|
| 245/70 R 17.5 | 2.5 | 8 | | | | |
| 215/75 R 17.5 | 2.5 | 8 | | | | |
| 235/75 R 17.5 | 2.0 | 8 | | | | |

ITR 2



| Size | Depth (mm) | Width (mm) |
|---------------|---------------|---------------|
| 205/65 R 17.5 | 2.5 | 7-10 |
| 215/75 R 17.5 | 2.5 | 7-10 |
| 235/75 R 17.5 | 2.5 | 7-10 |

Product highlights

HTL 2



> The HTL 2 was specially designed for high-volume transport on motorways. In spite of the high loads it has to carry, it guarantees low rolling resistance and high mileage performance.

Mileage

- > Narrow grooves
- > High tread volume (tread width and depth)
- > Wide shoulder area for withstanding lateral forces

Fuel savings:

- Intelligent interaction between the casing and tread design for light running
- Special tread design and compound for optimized rolling resistance
- Wide and firm shoulder area for less tire deformation

Retreadability:

 Premium retreadability based on Continental Goods casing with new layout, triangular belt, air-keep inner liner, steel cord chafer

HTR 2



The HTR 2 is ideal for heavy goods transportation on country roads. Despite heavy loads, the casing and tread design provide high mileage performance and optimum fuel savings.

Mileage

- > Rib design with narrow grooves
- > Wide shoulder area for withstanding lateral forces
- Special grooves ensure quiet running and avoidance of stone trapping
- > Robust tread compound for abrasion resistance

Fuel savings:

- > Balanced tread design for optimized rolling resistance
- Balanced interaction between the casing and tread for higher fuel savings

Retreadability:

 Premium retreadability based on Continental Goods casing with new layout, triangular belt, air-keep inner liner, steel cord chafer

NEW

Conti Scandinavia HT3



Severe winter conditions can not stop the Conti Scandinavia HT3 from safely delivering bulky and heavy loads to their destinations.

Product highlights

- Dedicated winter compound for excellent grip under harsh winter conditions
- High density of lateral grooves and sipes (pocket sipes) for improved curving and breaking stability, providing excellent grip
- › Wide and open shoulders to withstand strong lateral forces
- Groove design for minimized stone retention and advanced stone rejection
- New sidewall compound for optimized rolling resistance

Regrooving recommendations

Conti Scandinavia HT3



| Size | Depth (mm) | Width (mm) |
|---------------|---------------|---------------|
| 245/70 R 17.5 | 2.5 | 6 |
| 215/75 R 17.5 | 2.5 | 6 |
| 235/75 R 17.5 | 2.5 | 6 |

